COSS

LOSS MODELLING FRAMEWORK

Openness drives resilience in an increasing uncertain world

The Democratisation of Cat Models

Dickie Whitaker- CEO

We believe in a world where knowledge is open, shared and is accessible to people everywhere

Dickie Whitaker Bio

Background

- 40 Years insurance Industry focus to support analytics to understand risk
- Worked Globally based in London & US
- 1994 helped start cat modelling company EQECAT
- 1999 Director Intermediary systems limited.
- 2006 started Lighthill Risk Network to centralise funding for academia
- 2009 GC Securities Ltd Board Member (FSA Controlled Function 1)
- Finance KTN CEO (Innovate UK)
- 2012 Started Oasis Loss Modelling Framework
- 2014 Started Oasis Hub Ltd
- 2022 Started Journal for catastrophe risk and resilience

Grants

2009 won Innovate UK grant to run network for Finance

2011 Climate KIC project

2017 Oasis Platform for Climate and Catastrophe Risk Assessment – Asia BMU 2017 Oasis Innovation Hub for Catastrophe and Climate Extremes Risk Assessment https://cordis.europa.eu/project/id/730381

Advisory positions – past and present

UK's Satellite Applications Advisory Board

UK actuarial Institute Research & Thought Leadership Committee

Expert Group for the Global Risk Assessment Framework (GRAF), UNISDRR

NERC (Natural Environmental Research council) innovation Advisory Board

The Centre for Risk Studies Cambridge University

Cabot Institute advisory board.

EU Climate Adaption mission assembly member

- Insurance development forum risk modelling steering board
- Global Resilience Index Initiative steering board

Consultative Advisory Group (CAG) member of the Climate Resilient Local

Infrastructure Centre (CReLIC), Local Government Engineering Department

(LGED), Bangladesh



Flexible deployment options

Oasis Members



Over 100 models from various providers



JBA – 'Global flood model' available on the Oasis platform (except Antarctica) CoreLogic – Committed in making all models available on the Oasis platform

Where can Oasis help countries and regulators.

- Lower the barriers to entry...costs and standards.
- Help understand and lower the protection gap.
- Help understand climate change
- Provide knowledge and insight to help with risk mitigation, adaptation, transfer
- Help assess capital needs in an informed way
- Bring local knowledge to global levels

Supported by:

Federal Ministry

and Nuclear Safety

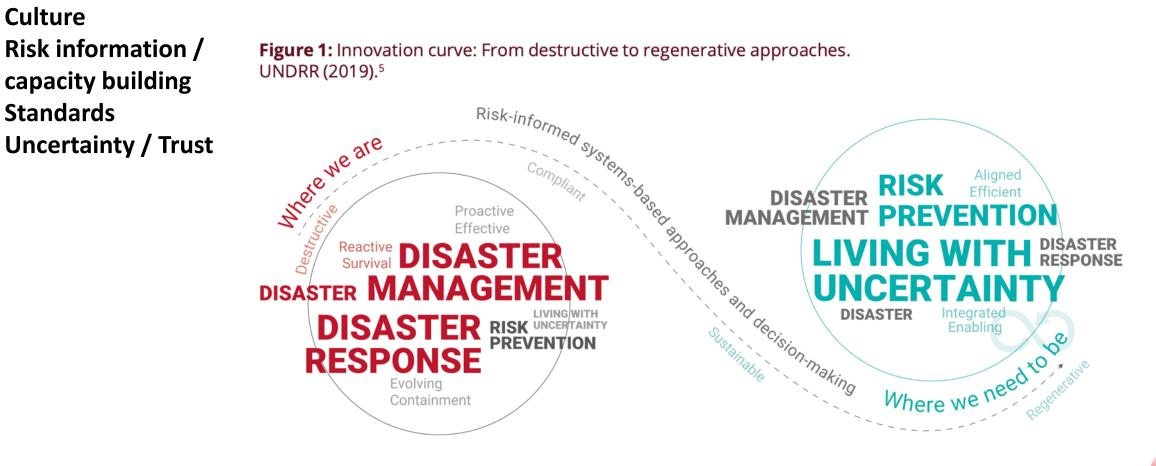
for the Environment, Nature Conservation

Oasis Platform for Asia Climate and Catastrophe Risk Assessment

- Provide tools for risk management and climate change adaptation decisions to help government, businesses, homeowners and farmers manage the increasing costs of disasters.
- Quantify the costs of disasters through the codevelopment of open catastrophe risk models built to international standards (flood in the Philippines, cyclones in Bangladesh)
- Public-private partnership bring together business, academia, national agencies to solve the problem
- Develop in-country capacity and ownership for climate and catastrophe risk modelling for the long-term



Components of the protection gap:



Key issues to consider

What standards are required for the use case you have

Exposure standards

Model standards

Results Standards

Climate change

http://lighthillrisknetwork.org/wp-content/uploads/2023/02/ 2022_CRC_BestPractices_ClimateChange_FINAL.pdf

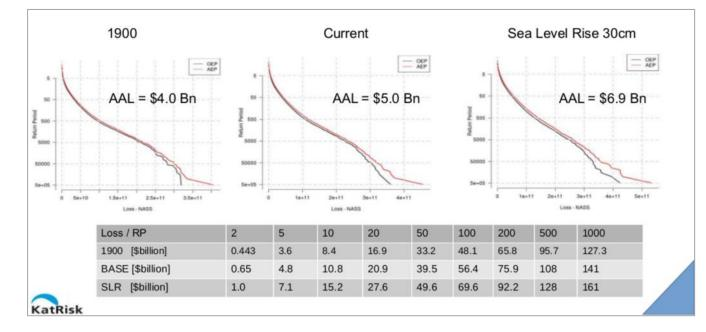


Source: Resource Extraction and Climate Change:

"Prediction is very difficult, especially if it's about the future." – Nils Bohr, Danish physicist

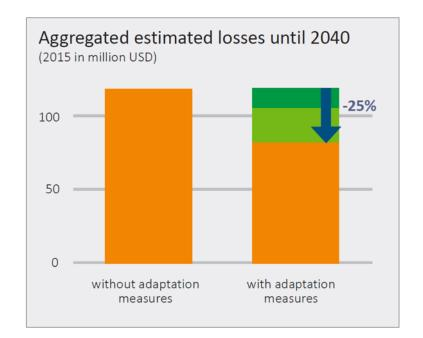
Modelling various climate change scenarios – what are the impacts?

Impact of a changing sea level modelled losses:



- Prof. Adam Sobel (et al.) (Columbia University, NY)
 - Columbia Hazard Model (CHAZ),
 - Statistical-Dynamical Downscaling Projections of Tropical Cyclone
 Activity in a Warming Climate: Two Diverging Genesis Scenarios
 - Historical and RCP 8.5 event sets

Run scenario models to include adaptation measures such as flood defenses or improved building codes, helps with planning or cost-benefit analysis



"What If" Scenarios

- Return Period Hazard Data e.g. 50, 100 year, 200, 1000+ year flood zones
- "What if" scenarios and real-time event analysis:
 - What if a cat 4 hurricane hits?
 - What if Hurricane Katrina hits today?
 - **Event Response:** As a hurricane approaches landfall, what is the likely damage to my business?
 - What is the impact of climate change on these events?



20 yr return period flood zone



100 yr return period flood zone

Flood footprints ©KatRisk 2018



Oasis Contacts

Oasis Website: https://oasislmf.org

General Enquiries: info@oasislmf.org

Technical Support: support@oasislmf.org

Oasis GitHub: <u>https://github.com/OasisLMF</u>